# R.C. PLATH CO.

# Specialty Marine Hardware 2010





## PLATH

Specialty Marine Hardware Portland, Oregon





The finest accessories for adding safety, pleasure, and value to your craft.


No craft too small or large for Plath.

## TABLE OF CONTENTS

Anchor Windlass:	
Model 2G	1
Model 2GW	2
Model 3G	3
Model 3GW	4
Model 4	5
Model 4H	6
Model 5A	7
Model 5B	7
Model 6A	8
Model 6B	8
Model 7A	9
Model 7B	
Model 9A	10
Model 9B	10
Model 11A	
Model 11B	11
Model 12G	
Model 12GW	
Foot Switch for Electric Winch	
Power Up/Power Down Panel	
Anchor Windlass Protection Panel	
Specifications	16
Chain Information	17
Power Take-Offs	
Open, Anchor & Bow Chocks	21
Bow Chocks w/Pulley	
Mooring Cleats	22
Ski Tow Cleats	22
Trolling Brakes	23
Davits	24
Index	25-26

i


## Model No. 2G Electric Operated Vertical Capstan Anchor Windlass




A medium size vertical anchor windlass for yachts of 35' to 50' where forward deck space is limited or where the yachtsman wants as little forward deck space used for anchoring equipment as possible. This unit is built with chain wildcat with cone clutch and rope gypsy. The rope gypsy may be used independently of the wildcat if desired. The power and gear box can be mounted in any of four positions below deck. Deck thickness may be varied from

## Model No. 2GW Electric Operated Vertical Anchor Windlass

## Up to 75 pound Anchor




## Model No. 3G Electric Operated Vertical Capstan Anchor Windlass



A large vertical anchor windlass for yachts 50' to 85' where forward deck space is limited or where the yachtsman wants as little forward deck space used for anchoring equipment as possible. This unit is built with rope gypsy and chain wildcat with

## Model No. 3GW Electric Operated Vertical Anchor Windlass



Phone: (503) 668-5757 Fax: (503) 668-4557 Email: info@abbaind.com Website: www.rcplathco.com

## Model No. 4 Electric Operated Anchor Windlass

## Up to 150 pound Anchor



This electric windlass makes anchor handling easy. The chain wildcat is easily controlled by turning the bronze handwheel to engage the friction cone clutch. The clutch is also used as a brake when dropping dropping the anchor. The rope gypsy will turn independent of the chain wildcat. The precision gears operate in an oil bath. Unit may be operated by an emergency handle in case of power failure. Shaft and fittings made of stainless steel. Deck pipe will handle chain and line with thimble. To permit anchoring in deep water a special drum is available, handling 600' of 3/8" steel cable or 300' of 1/2" cable. The drum is also equipped with a friction clutch for free spooling of the drum. The Model No. 4 windlass is designed for use with chain, rope or cable on either pleasure craft or work boats.

Note: No.4 windlass is also available with hydraulic power. (*Call for details.*)

## Motor Voltages Available:

- ♦ ¾ hp. Ceramic field intermittent duty 12 Volt DC / Capacity 450 lbs.
- ◆ 1 hp. Ceramic field intermittent duty 32 Volt DC / Capacity 600 lbs.
- ◆ 1 hp. Ceramic field intermittent duty 115 Volt AC / Capacity 600 lbs.

## Weight

♦ 165 lbs.

#### Housing

♦ Aluminum alloy

#### Chain size

◆ 1/4," 5/16," 3/8," 7/16," and 1/2," BBB, System 3, 4, 7, and System 8

#### Finish

◆ Tough white powder coat with aluminum or bronze rope gypsy, polished bronze handwheel and cast steel chain wildcat. (*Rope gypsy and accessories are available chrome plated*.)

#### Cable drum

♦ 5" cone x 14 1/2" O.D. x 6" or 8" wide

## Speed

♦ 36 ft. per minute

Model No. 4 available in the following additional configurations:



Phone: (503) 668-5757 Fax: (503) 668-4557 Email: info@abbaind.com Website: www.rcplathco.com

## Model No. 4H Hydraulic Operated Anchor Windlass

## Up to 200 pound Anchor



This unit is basically the same as Model 4 electric, except for being powered hydraulically and providing a greater hoisting capacity. The gear type hydraulic motor operates on 1000 psi @ 7.5 gpm. Unit may be hand operated with an emergency handle in case of power failure. Power is applied to the chain wildcat through a cone clutch, which is also used as a brake when dropping anchor. Shaft and fittings made of stainless steel. A cable drum is available to permit anchoring in deep water and designed for handling 600' of 3/8" steel cable or 300' of 1/2" steel cable. The drum is equipped with a friction clutch for free spooling. Deck pipe will handle chain and line with thimble. The Model 4H is designed for handling chain, rope or cable on pleasure craft or work boats.

## Weight

125 lbs.

### Housing

♦ Aluminum alloy

#### Chain size

◆ 1/4," 5/16," 3/8," 7/16," and 1/2," BBB, System 3, 4, 7, and System 8

#### **Finish**

◆ Tough white powder coat with aluminum or bronze rope gypsy, polished bronze handwheel and cast steel chain wildcat. (Rope gypsy and accessories are available chrome plated.)

### Cable drum

♦ 5" cone x 14 1/2" O.D. x 6" or 8" wide

#### Speed

♦ 30 ft. per minute

### Gear Type Hydraulic Motor

1000 psi at 7.5 GPM

## **Capacity**

♦ 800 lbs.

## Model No. 5A and 5B Electric Operated Anchor Windlass

## Up to 150 pound Anchor

chain will furnished chain and designed and work

• Tot at

As on all PLATH Power Windlasses, power is applied to the chain wildcat through a cone clutch, which is also used as a brake when dropping anchor. The rope gypsy will turn independent of chain wildcat. An emergency handle operating device is furnished for use in case of power failure. Deck pipe will handle chain and line with thimble. The Model No. 5 windlass is designed for use with chain and/or rope on both pleasure craft and work boats.

## Motor Voltages Available:

- ♦ ¾ hp. Ceramic field intermittent duty 12 Volt DC / Capacity 300 lbs.
- ◆ 1 hp. Ceramic field intermittent duty 32 Volt DC / Capacity 400 lbs.
- ◆ 1 hp. Ceramic field intermittent duty 115 Volts AC / Capacity 400 lbs.

### Weight

- ♦ 5A-90 lbs. aluminum alloy unit
  - ♦ 5B-120 lbs. bronze unit

#### Chain size

♦ 1/4," 5/16," 3/8," BBB, System 3, 4, 7, and 8

#### Finish

◆ Tough white powder coat with polished bronze handwheel and aluminum or bronze rope gypsy. (*Polished bronze accessories can be furnished chrome plated.*)

#### Speed

♦ 35 ft. per minute

## Model No. 5 available in the following additional configurations:



